

NSSE 2023 Topical Module Report Academic Advising


Miami University-Oxford

This module examines students' experiences with academic advising, including frequency of interaction with advisors and advising practices that reflect NACADA core values. It also asks students to identify who has been most helpful. The module complements a question on the core survey about the quality of students' interactions with academic advisors.

Comparison group details are in the online Selected Comparison Groups report, linked in the Data & Reports table on the Institution Interface. A PDF copy is also saved in your report download folder.

Prepared 2023-08-07 IPEDS: 204024

This page intentionally left blank.




Frequencies and Statistical Comparisons Miami University-Oxford

				Frequen	cy Di	istributio	ns ^a	Statistical (Compar	isons
						Academi	ic	Miami	Acad	
				Miami Unive	ersity	Advising	3	University	Advi	sing
Item wording or description	Variable name	Values ^c	Response options	Count	%	Count	%	Mean	Mean	Effect size ^d
1. During the current school ye with the following individua	ar, how many			demic interests	s, cour	se selections	s, or aca	demic performa		
a. Academic advisor, faculty, or	AAD01a	0	0	11	4	2,577	6			
staff assigned to advise you	ппота	1	1	49	16	7,665	16			
		2	2	102	34	13,536	29			
		3	3	78	24	12,098	26	2.4	2.4	.00
		4	4 or more	64	21	10,747	23		2.1	.00
		_	Not applicable	6	2	526	1			
			Total	310	100	47,149	100			
b. Academic advisor(s)	AAD01b	0	0	108	36	14,562	31			
available to any student		1	1	66	20	9,169	19			
		2	2	59	20	8,937	19			
		3	3	37	12	6,793	14	1.4	1.6 *	15
		4	4 or more	29	10	5,836	13		∇	
		_	Not applicable	9	3	1,699	4		· ·	
			Total	308	100	46,996	100			
c. Faculty or instructor(s) not	AAD01c	0	0	136	45	19,805	42			
assigned to advise you		1	1	64	20	8,666	18			
		2	2	49	16	7,642	16			
		3	3	19	6	4,717	10	1.1	1.2	04
		4	4 or more	33	10	3,883	8			
		_	Not applicable	9	3	2,251	5			
			Total	310	100	46,964	100			
d. Student services staff (career	AAD01d	0	0	173	56	23,687	51			
services, academic support,		1	1	44	14	7,706	16			
Trio, etc.)		2	2	41	13	6,173	13			
		3	3	20	6	3,986	8	0.9	1.0	05
		4	4 or more	21	8	3,173	7			
		_	Not applicable	10	3	2,165	5			
			Total	309	100	46,890	100			
e. Success or academic coach	AAD01e	0	0	207	68	28,335	60			
		1	1	24	7	5,194	11			
		2	2	24	8	4,356	9			
		3	3	17	5	3,484	7	0.7	0.8	09
		4	4 or more	20	7	3,028	6			
		_	Not applicable	17	5	2,559	6			
			Total	309	100	46,956	100			
f. Peer advisor or mentor	AAD01f	0	0	175	56	21,221	46			
		1	1	40	12	7,197	15			
		2	2	30	10	6,323	13			
		3	3	13	4	4,601	10	1.0	1.2 **	15
		4	4 or more	36	12	5,420	11		∇	
		_	Not applicable	15	5	2,203	5			
			Total	309	100	46,965	100			



Frequencies and Statistical Comparisons Miami University-Oxford

				Frequen	cy Di	stributio	ns"	Statistical (Compar	isons
						Academi	С	Miami	Acad	
				Miami Unive	ersity	Advising		University	Adv	ising
	Variable									Effect
Item wording or description	name	Values ^c	Response options	Count	%	Count	%	Mean	Mean	size '
g. Other, please specify:	AAD01g	0	0	9	22	1,404	32			
		1	1	1	2	211	5			
		2	2	1	2	220	5			
		3	3	1	2	277	6			
		4	4 or more	11	34	1,051	24			
		_	Not applicable	14	37	1,193	28			
			Total	37	100	4,356	100			
. [If answered "0" to 1a., 1b.,	and 1c.] Do yo	ou know	how to contact (in person, e	mail, phone, c	r onlir	ne) an adviso	or at yo	ur institution?		
	AAD02		No	0	0	154	11			
			Yes	4	67	982	74			
			Unsure	2	33	189	15			
			Total	6	100	1,325	100			
. Thinking about academic ad	vising. how m	uch have	people and resources at vou	ır institution (done t	he following	?	-		
a. Been available when needed	AAD03a	1	Very little	18	6	2,545	6			
		2	Some	78	24	11,459	25			
		3	Quite a bit	132	43	20,250	43	2.9	2.9	.0
		4	Very much	76	24	11,470	24		2.7	
		_	Not applicable	6	3	1,050	3			
			Total	310	100	46,774	100			
b. Provided prompt and	AAD03b	1	Very little	18	5	2,426	6			
accurate information		2	Some	74	25	11,536	25			
		3	Quite a bit	123	41	19,942	42	2.9	2.9	.04
		4	Very much	84	27	11,676	25			
		_	Not applicable	7	3	971	2			
			Total	306	100	46,551	100			
c. Provided information about	AAD03c	1	Very little	20	6	2,750	6			
learning support services		2	Some	78	26	10,723	23			
(tutoring, writing center,		3	Quite a bit	120	39	18,776	40	2.9	2.9	06
success skills, etc.)		4	Very much	75	23	12,861	27			
		_	Not applicable	15	6	1,513	4			
			Total	308	100	46,623	100			
d. Notified you of important	AAD03d	1	Very little	30	10	3,628	8			
policies and deadlines		2	Some	73	24	11,480	25			
		3	Quite a bit	118	37	18,368	39	2.8	2.8	07
		4	Very much	74	23	12,081	26			
		_	Not applicable	13	5	1,091	3			
			Total	308	100	46,648	100			
e. Reached out to you about	AAD03e	1	Very little	80	24	11,542	25			
your academic progress or		2	Some	83	28	12,898	28			
performance		3	Quite a bit	78	26	11,426	24	2.3	2.3	02
		4	Very much	42	13	7,781	17			
		_	Not applicable	24	9	2,971	7			
			Total	307	100	46,618	100			
f. Followed up with you	AAD03f	1	Very little	68	21	9,928	22			
regarding something they		2	Some	87	29	12,812	27			
recommended		3	Quite a bit	64	21	12,325	26	2.4	2.4	03
		4	Very much	54	16	7,456	16			
		_	Not applicable	34	13	4,067	9			
			Total	307	100	46,588	100			



Frequencies and Statistical Comparisons Miami University-Oxford

Item wording or description				Frequen		stributio Academi Advising	С	Statistical (Miami University	Compari Acade Advis	emic
	Variable						-,			Effect size ^d
	name		Response options	Count 81	25	Count	% 27	Mean	Mean	size
g. Asked questions about your educational background and	AAD03g	1	Very little			12,372				
needs		2 3	Some Quite a bit	94	31 24	12,999 11,116	28 24	2.3	2.2	0.1
			*	71 41	13	6,605	14	2.3	2.3	01
		4	Very much Not applicable	20	7	3,483	8			
		_	Total	307	100	46,575	100			
h. Actively listened to your	AAD03h	1	Very little	28	9	4,621	100			
concerns	AAD03II	2	Some	70	22	12,312	26			
		3	Quite a bit	108	36	15,646	33	2.8	2.7	.09
		4	Very much	78	24	10,912	23	2.0	2.7	.09
		7	Not applicable	23	8	3,061	7			
		_	Total	307	100	46,552	100			
i. Respected your identities and	AAD03i	1	Very little	11	4	1,364	3			
cultures	AAD031	2	Some	35	12	7,027	15			
		3	Ouite a bit	109	34	15,869	33	3.2	3.2	.05
		4	Very much	119	38	17,229	37	3.2	3.2	.03
			Not applicable	34	12	5,074	12			
			Total	308	100	46,563	100			
j. Cared about your overall	AAD03j	1	Very little	19	6	3,177	7			
well-being	AAD03j	2	Some	64	21	11,015	24			
5		3	Quite a bit	112	36	15,917	34	3.0	2.9	.08
		4	Very much	96	31	14,007	29	5.0	2.9	.06
		_	Not applicable	16	6	2,477	6			
			Total	307	100	46,593	100			
1. Thinking about academic ad	ulaina ahaut l	an often								
 Thinking about academic ad a. Your academic goals and 	AAD04a	now onte	Never	13	4	1,940	your 5			
future plans	AAD04a	2	Rarely	29	9	5,828	13			
ratare plans		3	Sometimes	29 86	29	14,536	31			
		4	Often	81	26	13,858	29	3.7	25 **	10
		5	Very often	88	28	9,199	19	3.7	3.5 **	.18
		3	Not applicable	9	3	1,029	3		Δ	
		_	Total	306	100	46,390	100			
b. How your major or expected	AAD04b	1	Never	19	6	2,421	6			
major relates to your goals	AADU 1 0	2	Rarely	30	10	5,518	13			
and future plans		3	Sometimes	83	27	12,894	28			
-		4	Often	86	28	14,223	30	3.6	3.5	.07
		5	Very often	79	25	10,115	21	5.0	3.3	.07
		_	Not applicable	10	4	1,165	3			
			Total	307	100	46,336	100			
c. Special opportunities (study	AAD04c	1	Never	16	5	5,306	12			
abroad, internship, service-	111111111111111111111111111111111111111	2	Rarely	39	13	8,616	19			
learning, research, etc.)		3	Sometimes	105	36	14,066	30			
		4	Often	69	23	9,991	21	3.4	3.0 ***	.30
		5	Very often	65	19	6,384	13	5.4	<u>∆</u>	.30
		_	Not applicable	12	5	1,954	5			
			uppeuc.e	14		1,70 T	_			



Frequencies and Statistical Comparisons Miami University-Oxford

				Frequen	cy Di	stributio		Statistical (
				Miami Unive	ersity	Academi Advising		Miami University	Acade Advis	
	Variable				,		<u>, </u>			Effect
Item wording or description	name	Values ^c	Response options	Count	%	Count	%	Mean	Mean	size ^d
d. Participation in co-curricular	AAD04d	1	Never	25	9	5,805	13			
activities (organizations or		2	Rarely	56	17	8,851	19			
clubs, performing arts, sports, etc.)		3	Sometimes	90	31	13,924	30			
sports, etc.)		4	Often	66	22	9,730	20	3.2	3.0 **	.18
		5	Very often	54	16	5,823	12		Δ	
		_	Not applicable	14	5	2,107	5			
			Total	305	100	46,240	100			
e. Resources for your well-	AAD04e	1	Never	22	7	4,338	10			
being (health, counseling,		2	Rarely	56	18	7,808	17			
financial guidance, etc.)		3	Sometimes	93	31	14,768	31			
		4	Often	75	24	10,991	23	3.2	3.1	.04
		5	Very often	43	13	6,645	14			
		_	Not applicable	18	7	1,773	4			
			Total	307	100	46,323	100			
. How much have each of the	following help	ped you	develop your academic goal	and future pl	ans?					
a. Academic advisor, faculty, or	AAD05a	1	Very little	55	17	6,483	14			
staff assigned to advise you		2	Some	73	25	13,488	29			
		3	Quite a bit	96	33	15,254	33	2.6	2.6	02
		4	Very much	69	21	9,354	20	_,,	2.0	.02
		_	Not applicable	12	4	1,539	4			
			Total	305	100	46,118	100			
b. Academic advisor(s)	AAD05b	1	Very little	61	19	9,577	21			
available to any student		2	Some	66	22	11,696	25			
		3	Quite a bit	53	18	10,087	22	2.3	2.3	.02
		4	Very much	41	13	5,664	12			
		_	Not applicable	83	28	9,031	20			
			Total	304	100	46,055	100			
c. Faculty or instructor(s) not	AAD05c	1	Very little	67	22	11,309	24			
assigned to advise you		2	Some	59	20	11,721	25			
		3	Quite a bit	46	15	7,950	17	2.2	2.2	.07
		4	Very much	38	11	4,384	9			
		_	Not applicable	96	31	10,670	24			
			Total	306	100	46,034	100			
d. Online advising system	AAD05d	1	Very little	48	16	10,584	23			
(degree progress report, etc.)		2	Some	58	19	10,944	24			
		3	Quite a bit	82	27	8,795	19	2.6	2.3 ***	.30
		4	Very much	56	18	5,353	12		<u> </u>	
		_	Not applicable	61	21	10,358	22			
			Total	305	100	46,034	100			
e. Website, catalog, or other	AAD05e	1	Very little	65	22	9,906	21			
published sources		2	Some	76	26	13,327	29			
		3	Quite a bit	70	23	9,713	21	2.3	2.3	.00
		4	Very much	37	11	5,111	11	2.0	2.3	.00
			Not applicable	57	19	7,926	17			
			Total	305	100	45,983	100			



Frequencies and Statistical Comparisons Miami University-Oxford

First-Year Students

Minimum Mini					Frequen	cy Di	stributio	ns ^a	Statistical (Compar	isons ^b
Rem wording or description Name							Academi	c			
Removed and product protection Name Values Response options Count St					Miami Unive	ersity	Advising	3	University	Advi	sing
Name		Variable									Effect
Services, academic support, 2 Some 51 17 10,903 24 1,9 2.1 -12 -12 17 17 18 18 12 18 19 19 19 19 19 19 19	Item wording or description		Values ^c	Response options	Count	%	Count	%	Mean	Mean	size d
Trio, etc.) 3 Quite a bit 4 Very much 23 7 3,890 8 8 7 3,890 8 7 3,990 9 3,900 9	f. Student services staff (career	AAD05f	1	Very little	91	30	12,553	27			
A Very much S Very lite S S S S S S S S S			2	Some	51	17	10,903	24			
Success or academic coach AADOSs 1 Very little 75 25 11,824 26 25 25 25 25 25 25 25	Trio, etc.)		3	Quite a bit	38	12	6,723	15	1.9	2.1	12
Success or academic coach AAD05g 1 Very little 75 25 11,802 25 25 25 25 25 25 25			4	Very much	23	7	3,890	8			
g. Success or academic coach			_	Not applicable	101	34	11,884	26			
Peer advisor or mentor AAD05h 1 Very little 1 10 10 10 10 10 10 10				Total	304	100	45,953	100			
Not applicable Per advisor or mentor AADOSh 1 Very little 27 9 4.124 10	g. Success or academic coach	AAD05g	1	Very little	75	25	11,802	25			
A Very much 24 7 3,860 8 136 46 15,928 35 100 Not applicable 136 46 15,928 35 100 Peer advisor or mentor AAD05h 1 Very little 70 23 10,681 23 22 25 A Quite a bit 43 13 7,706 16 2.1 2.2 -10 Friends or other students AAD05i 1 Very little 27 9 4,124 10 A Very much 27 9 4,124 10 A Very much 60 19 10,848 23 A Very much 60 10 10,848 23 A Very much 60			2	Some	41	14	8,489	18			
Not applicable Total Tot			3	Quite a bit	25	8	5,897	13	1.9	2.1	11
Total 301 100 45,976 100			4	Very much	24	7	3,860	8			
h. Peer advisor or mentor AAD05h			_	Not applicable	136	46	15,928	35			
2 Some 49 17 10,399 22 3 Quite a bit 43 13 7,706 16 4 Very much 24 7 4,572 10 - Not applicable 117 39 12,609 28 7 Total 303 100 45,967 100				Total	301	100	45,976	100			
3 Quite a bit 43 13 7,706 16 4 Very much 24 7 4,572 10 4 Very much 24 7 4,572 10 2.2 10	h. Peer advisor or mentor	AAD05h	1	Very little	70	23	10,681	23			
A Very much			2	Some	49	17	10,399	22			
A Very much			3	Quite a bit	43	13	7,706	16	2.1	2.2	10
Total 303 100 45,967 100 i. Friends or other students AAD05i 1 Very little 27 9 4,124 10 2 Some 96 31 13,183 29 3 Quite a bit 107 35 15,846 34 4 Very much 60 19 10,848 23 — Not applicable 16 6 2,018 5 Total 306 100 46,019 100 j. Family members AAD05j 1 Very little 28 9 4,110 10 2 Some 61 20 10,855 24 3 Quite a bit 109 36 14,706 31 4 Very much 991 30 14,660 31 4 Very much 991 30 14,660 31 4 Very much 991 30 14,660 31 Total 302 100 45,902 100 k. Other, please specify: AAD05k 1 Very little 1 17 38 3 3 Quite a bit 0 0 0 128 7 3 Quite a bit 0 0 0 128 7 4 Very much 1 12 268 18			4	Very much	24	7	4,572	10			
Total 303 100 45,967 100			_	Not applicable	117	39	12,609	28			
2 Some 96 31 13,183 29 3 Quite a bit 107 35 15,846 34 4 Very much 60 19 10,848 23 - Not applicable 16 6 2,018 5 Total 306 100 46,019 100 j. Family members AAD05j 1 Very little 28 9 4,110 10 2 Some 61 20 10,855 24 3 Quite a bit 109 36 14,706 31 4 Very much 91 30 14,660 31 - Not applicable 13 5 1,571 4 Total 302 100 45,902 100 k. Other, please specify: AAD05k 1 Very little 1 1 17 38 3 2 Some 1 1 9 101 9 3 Quite a bit 0 0 0 128 7 4 Very much 1 12 268 18					303	100	45,967	100			
2 Some 96 31 13,183 29 3 Quite a bit 107 35 15,846 34 4 Very much 60 19 10,848 23 - Not applicable 16 6 2,018 5 Total 306 100 46,019 100 j. Family members AAD05j 1 Very little 28 9 4,110 10 2 Some 61 20 10,855 24 3 Quite a bit 109 36 14,706 31 4 Very much 91 30 14,660 31 - Not applicable 13 5 1,571 4 Total 302 100 45,902 100 k. Other, please specify: AAD05k 1 Very little 1 1 17 38 3 2 Some 1 1 9 101 9 3 Quite a bit 0 0 0 128 7 4 Very much 1 12 268 18	i. Friends or other students	AAD05i	1	Very little	27	9	4,124	10			
A Very much 60 19 10,848 23 23 24 25 25 25 25 25 25 25			2	Some	96	31	13,183	29			
A Very much 60 19 10,848 23			3	Quite a bit	107	35	15,846	34	2.7	2.7	07
Total 306 100 46,019 100 j. Family members AAD05j 1 Very little 28 9 4,110 10 2 Some 61 20 10,855 24 3 Quite a bit 109 36 14,706 31 4 Very much 91 30 14,660 31 - Not applicable 13 5 1,571 4 Total 302 100 45,902 100 k. Other, please specify: AAD05k 1 Very little 1 17 38 3 2 Some 1 9 101 9 3 Quite a bit 0 0 128 7 4 Very much 1 12 268 18 3 Very much 1 12 268 18 4 Very much 1 12 268 18 5 Very much 1 12 268 18 5 Very much 1 12 268 18 6 Very much 1 100 100 7 Very much 1 12 268 18 8 Very much 1 100 100 9 Very much 1 12 268 18 9 Very much 1 100 100 10 Very much 1 100			4	Very much	60	19	10,848	23			
Total 306 100 46,019 100 j. Family members AAD05j 1 Very little 28 9 4,110 10 2 Some 61 20 10,855 24 3 Quite a bit 109 36 14,706 31 4 Very much 91 30 14,660 31 - Not applicable 13 5 1,571 4 Total 302 100 45,902 100 k. Other, please specify: AAD05k 1 Very little 1 17 38 3 2 Some 1 9 101 9 3 Quite a bit 0 0 128 7 4 Very much 1 12 268 18 3 Very much 1 12 268 18 4 Very much 1 12 268 18 5 Very much 1 12 268 18 5 Very much 1 12 268 18 6 Very much 1 100 100 7 Very much 1 12 268 18 8 Very much 1 100 100 9 Very much 1 12 268 18 9 Very much 1 100 100 10 Very much 1 100			_	Not applicable	16	6	2,018	5			
2 Some 61 20 10,855 24 3 Quite a bit 109 36 14,706 31 4 Very much 91 30 14,660 31 - Not applicable 13 5 1,571 4 Total 302 100 45,902 100				**	306	100		100			
2 Some 61 20 10,855 24 3 Quite a bit 109 36 14,706 31 4 Very much 91 30 14,660 31 - Not applicable 13 5 1,571 4 Total 302 100 45,902 100	j. Family members	AAD05i	1	Very little	28	9	4,110	10			
A Very much	3	,		•	61	20					
A Very much			3	Ouite a bit	109	36	14,706	31	2.9	2.9	03
- Not applicable Total Not applicable Total 13			4	•	91	30	14,660	31			
Total 302 100 45,902 100			_	•	13	5		4			
k. Other, please specify: AAD05k 1 Very little 2 Some 1 9 101 9 3 Quite a bit 0 0 128 7 4 Very much 1 12 268 18											
2 Some 1 9 101 9 3 Quite a bit 0 0 128 7 4 Very much 1 12 268 18	k. Other, please specify:	AAD05k	1								
3 Quite a bit 0 0 128 7 4 Very much 1 12 268 18	· 1			•							
4 Very much 1 12 268 18					0	0		7			
· ·				`							
of particular			_	•							
Total 8 100 1,484 100											

6. Regarding academic advising, who has been the most helpful and in what way?

This final question asked students to respond in an open text box. Comments were recorded for 175 first-year student(s) and 127 senior(s). Responses are provided in your NSSE23 Student Comments Report and in a separate SPSS data file.

These open-ended responses appear exactly as respondents entered them and may not be suitable for distribution without prior review.



Frequencies and Statistical Comparisons Miami University-Oxford

				Frequen	cy Di	stributio	ns ^a	Statistical (Compari	sons
						Academi	С	Miami	Acade	emic
				Miami Unive	ersity	Advising	3	University	Advis	ing
Item wording or description	Variable name	Values ^c	Response options	Count	%	Count	%	Mean	Mean	Effec size
. During the current school ye with the following individual		/ times h	ave you discussed your	academic interests	, cours	e selections	s, or aca	demic performa	nce	
a. Academic advisor, faculty, or	AAD01a	0	0	49	21	5,158	10			
staff assigned to advise you		1	1	48	19	10,929	20			
		2	2	44	19	13,348	24			
		3	3	45	18	9,914	18	2.0	2.3 **	22
		4	4 or more	60	23	15,844	27		∇	
		_	Not applicable	1	0	740	1		,	
			Total	247	100	55,933	100			
b. Academic advisor(s)	AAD01b	0	0	91	37	19,906	36			
available to any student		1	1	58	23	10,063	18			
		2	2	32	13	8,562	15			
		3	3	31	13	6,154	11	1.4	1.4	07
		4	4 or more	26	10	8,258	14			
		_	Not applicable	7	3	2,791	5			
			Total	245	100	55,734	100			
c. Faculty or instructor(s) not	AAD01c	0	0	79	33	20,224	38			
assigned to advise you		1	1	44	17	8,980	16			
		2	2	48	19	8,937	15			
		3	3	30	13	6,184	11	1.6	1.4 *	.14
		4	4 or more	41	17	8,324	14		Δ	
		_	Not applicable	2	1	3,096	6			
			Total	244	100	55,745	100			
d. Student services staff (career	AAD01d	0	0	135	56	30,118	55			
services, academic support,		1	1	45	18	8,451	15			
Trio, etc.)		2	2	26	11	6,140	11			
		3	3	20	9	3,770	7	0.9	0.9	.00
		4	4 or more	12	5	3,829	7			
		_	Not applicable	6	2	3,432	6			
			Total	244	100	55,740	100			
e. Success or academic coach	AAD01e	0	0	180	73	37,524	68			
		1	1	14	5	4,631	8			
		2	2	19	9	3,498	6			
		3	3	12	5	2,705	5	0.6	0.6	.00
		4	4 or more	10	5	2,973	5			
		_	Not applicable	9	3	4,446	8			
			Total	244	100	55,777	100			
f. Peer advisor or mentor	AAD01f	0	0	140	56	33,447	60			
		1	1	24	10	5,134	9			
		2	2	31	13	4,481	8			
		3	3	18	8	3,453	6	1.0	0.8	.09
		4	4 or more	19	8	4,815	8			
		_	Not applicable	12	5	4,463	8			
			Total	244	100	55,793	100			



Frequencies and Statistical Comparisons Miami University-Oxford

Seniors				-			a	Charlant and A		•
				Frequen	cy Di			Statistical (
						Academi		Miami	Acad	
				Miami Unive	ersity	Advising	<u> </u>	University	Advi	
Itam warding or description	Variable	Values ^c	Response options	Count	%	Count	%	Magn		Effect size ^d
g. Other, please specify:	name AAD01g	0	0	Count 3	25	1,643	33	Mean	Mean	3126
g. Other, piease specify.	AADorg	1	1	0	0	203	5			
		2	2	2	17	203	4			
		3	3	0	0	212	5			
		4	4 or more	3	25	1,066	22			
		7	Not applicable	3	32	1,479	31			
			Total	11	100	4,804	100			
2. [If answered "0" to 1a., 1b.,		ou know						ur institution?'		
	AAD02		No	0	0	169	7			
			Yes	19	93	2,120	86			
			Unsure	1	7	166	7			
			Total	20	100	2,455	100			
. Thinking about academic ad	lvising, how m	uch have	people and resources at you	ur institution (done tl	he following	?			
a. Been available when needed	AAD03a	1	Very little	20	9	4,428	9			
		2	Some	63	26	14,295	26			
		3	Quite a bit	108	43	20,817	37	2.8	2.8	05
		4	Very much	50	21	14,895	26			
		_	Not applicable	3	2	1,211	2			
			Total	244	100	55,646	100			
b. Provided prompt and	AAD03b	1	Very little	37	16	4,684	9			
accurate information		2	Some	68	28	14,209	26			
		3	Quite a bit	87	34	20,817	37	2.6	2.8 **	22
		4	Very much	51	21	14,569	26		∇	
		_	Not applicable	2	1	1,115	2			
			Total	245	100	55,394	100			
c. Provided information about	AAD03c	1	Very little	35	13	6,359	12			
learning support services		2	Some	71	30	15,040	27			
(tutoring, writing center,		3	Quite a bit	83	34	17,795	31	2.6	2.7	10
success skills, etc.)		4	Very much	40	16	12,797	22			
		_	Not applicable	14	7	3,518	7			
			Total	243	100	55,509	100			
d. Notified you of important	AAD03d	1	Very little	38	16	6,171	12			
policies and deadlines		2	Some	77	31	13,708	25			
		3	Quite a bit	84	35	19,257	34	2.5	2.8 **	*26
		4	Very much	39	16	14,753	27		∇	
		_	Not applicable	6	2	1,601	3			
			Total	244	100	55,490	100			
e. Reached out to you about	AAD03e	1	Very little	83	33	15,628	29			
your academic progress or		2	Some	75	32	14,350	26			
performance		3	Quite a bit	44	18	11,891	21	2.0	2.3 **	*21
		4	Very much	23	10	9,797	17		∇	
		_	Not applicable	17	7	3,824	7			
			Total	242	100	55,490	100			
f. Followed up with you	AAD03f	1	Very little	71	29	13,960	26			
regarding something they		2	Some	76	32	14,082	25			
recommended		3	Quite a bit	51	21	12,381	22	2.2	2.3 *	14
		4	Very much	28	12	9,653	17		∇	
		_	Not applicable	17	7	5,351	10			
			Total	243	100	55,427	100			




Frequencies and Statistical Comparisons Miami University-Oxford

Item wording or description				Frequen		stributio Academi Advising	С	Statistical (Miami University	Compar Acade Advi	emic
	Variable						-,			Effect
	name		Response options	Count	33	Count	31	Mean	Mean	size ^d
g. Asked questions about your educational background and	AAD03g	1	Very little	81		16,680				
needs		2 3	Some Quite a bit	74 48	32 19	14,158 11,284	26 20	2.1	2.2	10
			Very much	26	11	8,813	15	2.1	2.2	12
		4	Not applicable	15	6	4,497	8			
		_	Total	244	100	55,432	100			
h. Actively listened to your	AAD03h	1	Very little	27	11	7,032	13			
concerns	AAD03II	2	Some	77	31	14,199	26			
Concorne		3	Quite a bit	77	33	16,424	29	2.6	2.7	07
		4	Very much	49	19	14,305	25	2.0	2.7	07
		7	Not applicable	14	6	3,462	7			
		_	Total	244	100	55,422	100			
i. Respected your identities and	AAD03i	1	Very little	11	5	2,600	5			
cultures	AAD031	2	Some	47	19	8,141	15			
		3	Quite a bit	84	35	16,499	29	3.0	3.1 *	14
		4	Very much	68	28	20,181	36	3.0	→ S.1 ·	14
			Not applicable	35	14	7,982	16		٧	
			Total	245	100	55,403	100			
j. Cared about your overall	AAD03j	1	Very little	19	8	5,631	11			
well-being	AAD03j	2	Some	71	29	12,910	24			
9		3	Quite a bit	86	35	16,014	28	2.8	2.8	04
		4	Very much	60	24	17,218	30	2.0	2.0	04
			Not applicable	9	4	3,693	7			
			Total	245	100	55,466	100			
. Thinking about academic adv										
Your academic goals and future plans	AAD04a	1	Never	13	5	3,350	7			
luture plans		2	Rarely	34	14	7,705	15			
		3	Sometimes	71	29	15,942	29	2.5	2 :	~ =
		4	Often Varranter	68	27	14,572	25	3.5	3.4	.05
		5	Very often	52	21	12,350	21			
		_	Not applicable	6	100	1,306	3			
h Havy yang maio 1	A A DO 41:	1	Total	244	100	55,225	100			
b. How your major or expected major relates to your goals	AAD04b	1	Never	17	7	4,276	9			
and future plans		2	Rarely Sometimes	31	13	7,221	14			
1 -		3		68	27 30	14,204	26 25	2.4	2.4	0.1
			Often Varranter	72		14,560	25	3.4	3.4	.01
		5	Very often Not applicable	49 7	19	13,409 1,508	23			
		_	Total	244	100	55,178	100			
c. Special opportunities (study	AAD04c	1	Never	23	9	8,322	16			
abroad, internship, service-	AADU40	2	Rarely	43	18	8,322 9,761	18			
learning, research, etc.)		3	Sometimes	43 74	29	14,518	26			
<u> </u>		4	Often	56	23	10,476	18	3.2	20 **	10
		5	Very often	36 41	17	8,445	15	3.4	3.0 **	.18
		5			1 /	0,443			Δ	
			Not applicable	8	4	3,662	7			



Frequencies and Statistical Comparisons Miami University-Oxford

				Frequen	cy Di	stributio	ns ^a	Statistical (Compar	isons
						Academi		Miami	Acad	
				Miami Unive	ersity	Advising	5	University	Advi	sing
Item wording or description	Variable name	Values ^c	Response options	Count	%	Count	%	Mean	Mean	Effect size ^d
d. Participation in co-curricular	AAD04d	1	Never	52	22	11,029	21			
activities (organizations or		2	Rarely	41	18	11,205	21			
clubs, performing arts,		3	Sometimes	77	30	12,956	23			
sports, etc.)		4	Often	36	15	8,360	15	2.7	2.7	.02
		5	Very often	28	11	6,755	12			
		_	Not applicable	9	4	4,790	9			
			Total	243	100	55,095	100			
e. Resources for your well-	AAD04e	1	Never	43	18	9,064	17			
being (health, counseling,		2	Rarely	51	21	11,072	20			
financial guidance, etc.)		3	Sometimes	72	29	15,418	27			
		4	Often	41	18	9,159	16	2.8	2.8	03
		5	Very often	25	10	6,942	12			
		_	Not applicable	11	5	3,531	7			
			Total	243	100	55,186	100			
5. How much have each of the	following help	ped you	develop your academic goals	and future p	ans?					
a. Academic advisor, faculty, or	AAD05a	1	Very little	62	25	10,498	20			
staff assigned to advise you		2	Some	72	30	14,717	27			
		3	Quite a bit	65	27	15,140	27	2.3	2.5 **	20
		4	Very much	36	15	12,847	22		∇	
		_	Not applicable	8	4	1,787	4			
			Total	243	100	54,989	100			
b. Academic advisor(s)	AAD05b	1	Very little	77	30	14,072	26			
available to any student		2	Some	66	28	12,713	23			
		3	Quite a bit	41	17	9,410	17	2.1	2.2 *	14
		4	Very much	19	9	7,324	13		∇	
		_	Not applicable	40	16	11,417	21			
			Total	243	100	54,936	100			
c. Faculty or instructor(s) not	AAD05c	1	Very little	53	21	12,123	23			
assigned to advise you		2	Some	63	25	12,767	23			
		3	Quite a bit	55	23	10,433	18	2.4	2.3	.06
		4	Very much	35	15	8,366	15			
		_	Not applicable	36	15	11,238	21			
			Total	242	100	54,927	100			
d. Online advising system	AAD05d	1	Very little	37	14	12,244	22			
(degree progress report, etc.)		2	Some	40	18	11,925	22			
		3	Quite a bit	68	29	11,420	21	2.8	2.4 ***	.30
		4	Very much	62	25	9,882	18		A	
		_	Not applicable	35	14	9,453	17			
			Total	242	100	54,924	100			
e. Website, catalog, or other	AAD05e	1	Very little	59	24	12,494	23			
published sources		2	Some	67	28	14,494	26			
		3	Quite a bit	47	19	11,046	20	2.3	2.3	03
		4	Very much	36	15	7,711	14			
		_	Not applicable	34	14	9,103	16			
			Total	243	100	54,848	100			



Frequencies and Statistical Comparisons Miami University-Oxford

Seniors

				Frequen	cy Di	stributio	ns ^a	Statistical (Compar	isons ^b
						Academi	С	Miami	Acad	
				Miami Unive	ersity	Advising	5	University	Advi	sing
	Variable									Effect
Item wording or description	name	Values ^c	Response options	Count	%	Count	%	Mean	Mean	size d
f. Student services staff (career	AAD05f	1	Very little	87	35	17,595	32			
services, academic support,		2	Some	57	23	11,522	21			
Trio, etc.)		3	Quite a bit	23	10	6,387	11	1.9	2.0	10
		4	Very much	15	7	4,828	9			
		_	Not applicable	61	25	14,533	27			
			Total	243	100	54,865	100			
g. Success or academic coach	AAD05g	1	Very little	71	28	16,093	30			
		2	Some	34	14	7,504	13			
		3	Quite a bit	23	11	4,758	8	1.9	1.9	03
		4	Very much	10	5	4,060	7			
		_	Not applicable	105	42	22,441	41			
			Total	243	100	54,856	100			
h. Peer advisor or mentor	AAD05h	1	Very little	61	25	14,586	27			
		2	Some	36	16	8,373	15			
		3	Quite a bit	30	13	6,001	11	2.1	2.0	.08
		4	Very much	22	9	4,804	9			
		_	Not applicable	92	37	21,084	39			
			Total	241	100	54,848	100			
i. Friends or other students	AAD05i	1	Very little	20	8	5,670	11			
		2	Some	67	29	14,220	26			
		3	Quite a bit	77	31	16,879	30	2.8	2.7	.05
		4	Very much	66	26	14,002	25			
		_	Not applicable	13	6	4,122	8			
			Total	243	100	54,893	100			
j. Family members	AAD05j	1	Very little	35	15	6,931	14			
		2	Some	47	19	12,776	24			
		3	Quite a bit	65	28	15,252	27	2.8	2.8	.05
		4	Very much	80	32	16,516	29			
		_	Not applicable	14	6	3,282	7			
			Total	241	100	54,757	100			
k. Other, please specify:	AAD05k	1	Very little	0	0	56	3			
		2	Some	0	0	93	5			
		3	Quite a bit	1	25	130	7			
		4	Very much	1	25	403	22			
		_	Not applicable	2	50	1,157	62			
			Total	4	100	1,839	100			

6. Regarding academic advising, who has been the most helpful and in what way?

This final question asked students to respond in an open text box. Comments were recorded for 175 first-year student(s) and 127 senior(s). Responses are provided in your NSSE23 Student Comments Report and in a separate SPSS data file.

These open-ended responses appear exactly as respondents entered them and may not be suitable for distribution without prior review.



Detailed Statistics^e Miami University-Oxford

	N	Me	ean	Standa	rd error ^f		dard ation ^g	DF ^h	Sig. ⁱ	Effect size ^d
Variable								Comp	arisons with:	
name	Miami University	Miami University	Academic Advising	Miami University	Academic Advising	Miami University	Academic Advising	Acade	mic Advising	
AAD01a	299	2.43	2.44	.064	.008	1.11	1.17	19,327	.939	.00
AAD01b	292	1.37	1.57	.079	.010	1.35	1.40	18,785	.012	15
AAD01c	294	1.14	1.19	.078	.010	1.34	1.34	18,484	.500	04
AAD01d	294	0.93	0.99	.076	.010	1.30	1.29	18,486	.390	05
AAD01e	288	0.70	0.81	.074	.009	1.26	1.27	18,331	.125	09
AAD01f	289	0.98	1.20	.083	.011	1.42	1.42	18,519	.009	15
AAD03a	296	2.88	2.87	.050	.006	0.86	0.85	18,949	.910	.01
AAD03b	291	2.91	2.88	.050	.006	0.86	0.85	18,896	.543	.04
AAD03c	284	2.85	2.91	.051	.006	0.86	0.88	18,657	.300	06
AAD03d	286	2.78	2.85	.055	.007	0.94	0.91	18,863	.233	07
AAD03e	276	2.32	2.34	.061	.008	1.02	1.06	18,054	.721	02
AAD03f	263	2.37	2.40	.064	.008	1.04	1.03	17,616	.600	03
AAD03g	280	2.26	2.27	.060	.008	1.01	1.04	17,840	.859	01
AAD03h	277	2.83	2.74	.056	.007	0.94	0.95	17,961	.140	.09
AAD03i	265	3.21	3.17	.051	.006	0.84	0.84	17,064	.452	.05
AAD03j	283	2.97	2.90	.054	.007	0.90	0.93	18,189	.202	.08
AAD04a	291	3.67	3.47	.066	.008	1.12	1.10	18,771	.002	.18
AAD04b	291	3.58	3.50	.068	.008	1.16	1.14	18,676	.231	.07
AAD04c	286	3.41	3.05	.065	.009	1.10	1.22	18,325	.000	.30
AAD04d	285	3.21	2.99	.071	.009	1.19	1.23	18,214	.003	.18
AAD04e	281	3.19	3.15	.068	.009	1.13	1.19	18,382	.503	.04
AAD05a	286	2.59	2.61	.060	.007	1.02	0.97	18,430	.740	02
AAD05b	215	2.34	2.32	.072	.008	1.06	1.02	15,303	.817	.02
AAD05c	206	2.22	2.15	.075	.008	1.08	1.01	210	.354	.07
AAD05d	238	2.58	2.26	.068	.009	1.05	1.04	14,848	.000	.30
AAD05e	244	2.27	2.27	.064	.008	1.00	0.99	15,781	.987	.00
AAD05f	197	1.94	2.06	.073	.009	1.02	1.01	14,021	.083	12
AAD05g	160	1.95	2.06	.084	.009	1.06	1.05	12,334	.184	11
AAD05h	182	2.08	2.18	.077	.009	1.03	1.03	13,620	.193	10
AAD05i	282	2.67	2.74	.054	.007	0.90	0.94	18,121	.255	07
AAD05j	282	2.90	2.88	.057	.007	0.95	0.98	18,277	.636	.03



Detailed Statistics^e Miami University-Oxford

						Stan	dard			Effect
	N	Me	an	Standa	rd error ^f	devia	ntion ^g	\mathbf{DF}^{h}	Sig.	size ^d
Variable								Сотро	arisons with:	
name	Miami University	Miami University	Academic Advising	Miami University	Academic Advising	Miami University	Academic Advising	Acade	mic Advising	
AAD01a	246	2.04	2.33	.094	.010	1.47	1.33	250	.002	22
AAD01b	238	1.35	1.45	.090	.011	1.38	1.46	244	.286	07
AAD01c	242	1.65	1.44	.095	.011	1.48	1.48	18,720	.029	.14
AAD01d	239	0.88	0.88	.079	.009	1.22	1.27	18,579	.968	.00
AAD01e	236	0.59	0.60	.076	.009	1.16	1.16	18,237	.963	.00
AAD01f	231	0.96	0.84	.089	.010	1.35	1.35	18,264	.166	.09
AAD03a	240	2.78	2.82	.057	.007	0.88	0.93	19,362	.444	05
AAD03b	242	2.62	2.82	.064	.007	0.99	0.93	246	.002	22
AAD03c	227	2.59	2.69	.062	.007	0.93	0.98	18,430	.125	10
AAD03d	237	2.53	2.78	.062	.007	0.95	0.98	19,152	.000	26
AAD03e	225	2.04	2.28	.066	.008	0.98	1.10	231	.000	21
AAD03f	227	2.18	2.33	.067	.008	1.01	1.09	233	.027	14
AAD03g	229	2.09	2.21	.066	.008	1.00	1.09	235	.052	12
AAD03h	229	2.64	2.71	.062	.008	0.94	1.02	234	.261	07
AAD03i	211	3.00	3.13	.061	.007	0.88	0.91	216	.033	14
AAD03j	235	2.79	2.83	.060	.008	0.91	1.01	241	.530	04
AAD04a	237	3.46	3.40	.074	.009	1.14	1.19	19,155	.425	.05
AAD04b	236	3.43	3.41	.076	.009	1.16	1.25	242	.825	.01
AAD04c	235	3.21	2.97	.079	.010	1.21	1.31	18,298	.005	.18
AAD04d	234	2.75	2.72	.085	.010	1.29	1.32	17,865	.751	.02
AAD04e	231	2.81	2.85	.082	.009	1.24	1.28	18,333	.654	03
AAD05a	234	2.32	2.54	.067	.008	1.02	1.06	18,876	.002	20
AAD05b	203	2.06	2.21	.070	.009	0.99	1.08	208	.038	14
AAD05c	205	2.38	2.32	.073	.009	1.05	1.08	15,373	.390	.06
AAD05d	208	2.75	2.42	.073	.009	1.05	1.10	213	.000	.30
AAD05e	209	2.28	2.31	.073	.008	1.06	1.05	16,339	.672	03
AAD05f	181	1.85	1.95	.072	.009	0.97	1.04	14,243	.189	10
AAD05g	140	1.85	1.88	.084	.010	0.99	1.06	11,447	.738	03
AAD05h	151	2.11	2.02	.089	.010	1.09	1.09	11,968	.321	.08
AAD05i	228	2.80	2.75	.063	.007	0.95	0.99	17,956	.471	.05
AAD05j	225	2.81	2.77	.072	.008	1.08	1.04	18,209	.496	.05



Endnotes Miami University-Oxford

Endnotes

- a. Column percentages are weighted by institution-reported sex and enrollment status (and institution size for comparison groups). Percentages may not sum to 100 due to rounding. Counts are unweighted; column percentages cannot be replicated from counts. Comparison group details are in the Selected Comparison Groups report, linked in the Data & Reports table on the Institution Interface.
- b. All statistics are weighted by institution-reported sex and enrollment status (and institution size for comparison groups). Unless otherwise noted, statistical comparisons are two-tailed independent t-tests. Items with categorical response sets are left blank.
- c. These are the values used to calculate means. For the majority of items, these values match the codes in the data file and codebook.
- d. Effect size for independent t-tests uses Cohen's d; z-tests use Cohen's h.
- e. Statistics are weighted by institution-reported sex and enrollment status (and institution size for comparison groups). Categorical items are not listed.
- f. The 95% confidence interval for the population mean is equal to the sample mean plus or minus 1.96 times the standard error of the mean.
- g. A measure of the amount individual scores deviate from the mean of all the scores in the distribution.
- h. Degrees of freedom used to compute the t-tests. Values differ from Ns due to weighting and whether equal variances were assumed.
- i. Statistical comparisons are two-tailed independent t-tests or z-tests. Statistical significance represents the probability that the difference between your students' mean and that of the students in the comparison group is due to chance.
- j. Statistical comparison uses z-test to compare the proportion who responded (depending on the item) "Done or in progress" or "Yes" with all who responded otherwise
- k. Mean represents the proportion who responded (depending on the item) "Done or in progress" or "Yes."

Key to symbols:

- **Your students' average** was significantly higher (p < .05) with an effect size at least .3 in magnitude.
- \triangle Your students' average was significantly higher (p < .05) with an effect size less than .3 in magnitude.
- ∇ Your students' average was significantly lower (p < .05) with an effect size less than .3 in magnitude.
- **Your students' average** was significantly lower (p < .05) with an effect size at least .3 in magnitude.

Note: It is important to interpret the direction of differences relative to item wording and your institutional context. You may not see all of these symbols in your report.